# Promotional Disclutions

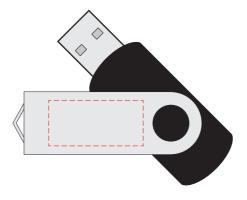
#### **AR172**

### Mix N Match Flash Drive (USB2.0)

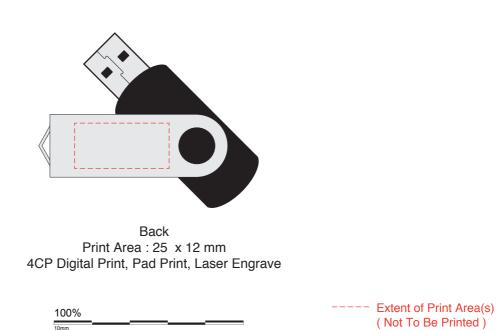
Print Process: Pad Print, Laser Engrave, Epoxy Dome (1 side only), 4CP Digital Print (2 sides)

Product Size: 55 x 20 x 12 mm

**Colours:** Body Colour: Black, Blue (PMS286), Blue (PMS314), Brown (PMS1545), Green (PMS376), Green (PMS389), Grey (PMS424), Orange (PMS021), Pink (PMS232), Purple (PMS2607), Red (PMS485), Red (PMS711), White, Yellow (PMS109), Yellow (PMS136), PMS colour match from 100 pcs. Swivel Colour: Black, Blue (PMS286), Green (PMS383), Gold, Purple (PMS2597), Red (PMS485), Silver, White, PMS colour match from 100 pcs annodised.



Front Print Area : 25 x 12 mm 4CP Digital Print, Pad Print, Laser Engrave



Please follow these artwork guidelines: • Use and supply vector-based artwork • Illustrator compatible EPS or PDF with all fonts outlined • Indicate any critical colour details with the correct PMS colour • All Pantone colours need to be supplied as Pantone Coated (PMS C) colours • All details need to be "embedded" in the file, i.e. no linked artwork should be provided • Bleed is crucial when printing edge to edge. Artwork must extend beyond the finished and trim size dimensions.

# Promotional Discussions

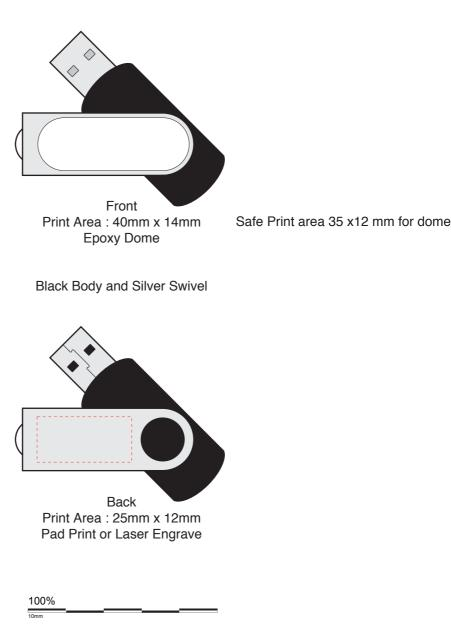
#### **AR172**

### Mix N Match Flash Drive (USB2.0)

Print Process: Pad Print, Laser Engrave, Epoxy Dome (1 side only), 4CP Digital Print (2 sides)

Product Size: 55 x 20 x 12 mm

**Colours:** Body Colour: Black, Blue (PMS286), Blue (PMS314), Brown (PMS1545), Green (PMS376), Green (PMS389), Grey (PMS424), Orange (PMS021), Pink (PMS232), Purple (PMS2607), Red (PMS485), Red (PMS711), White, Yellow (PMS109), Yellow (PMS136), PMS colour match from 100 pcs. Swivel Colour: Black, Blue (PMS286), Green (PMS383), Gold, Purple (PMS2597), Red (PMS485), Silver, White, PMS colour match from 100 pcs annodised.



Please follow these artwork guidelines: • Use and supply vector-based artwork • Illustrator compatible EPS or PDF with all fonts outlined • Indicate any critical colour details with the correct PMS colour • All Pantone colours need to be supplied as Pantone Coated (PMS C) colours • All details need to be "embedded" in the file, i.e. no linked artwork should be provided • Bleed is crucial when printing edge to edge. Artwork must extend beyond the finished and trim size dimensions.